

Corporate Office #200-160 Dougall Road South., Kelowna, BC V1X 3J4 P. 250.860.4225

April 3 2020

Government Suggested Store Safety Procedures

Head office hopes everyone is doing their part in implementing the suggested protective measures at their stores in order to protect staff and customers alike.

For Businesses:

- 1. Install floor markings to require customers to stand behind, until it's time to complete the transaction.
- 2. Schedule handwashing breaks. Assign a relief person to step in for cashiers so they can wash their hands with soap for a full 20 seconds. Provide hand lotion so workers' hands don't crack.
- 3. Schedule cashier station sanitation breaks. Assign a relief person to rotate through the store and sanitize all frequently touched surfaces.
- 4. Suggest not accepting cash at this time and focus on debit and credit card options In an effort to reduce handling of physical money. Instruct Managers it is at their discretion and in certain instances concessions may need to be made to minimize hardship to customers. Use available signages to help customers understand and follow this temporary policy.
- 5. Explore scheduling adaptations to accommodate childcare arrangements.
- 6. Find out which workers are at increased risk older workers, immune-compromised workers, people with respiratory or heart disease, people with asthma.
- 7. Stores can suspend refunds as those involve cash. Instead offer a 3-month extension on the standard refund policy. Signage to support policy change.
- 8. Post CDC guidelines so Staff and Customers are always up to date on suggested health procedures (Attached printable poster)
- 9. Understand the difference between cleaning, disinfecting, and sanitizing.

For Workers

- 1. Retail workers are among the heroes of the COVID-19 pandemic response. We need to protect the health of retail workers throughout the duration of the pandemic.
- 2. Many workers are feeling the pressure of trying to keep shelves stocked. They are working faster, skipping breaks, and working more hours. Stress, fatigue, and constant exposure to the public can make retail workers more vulnerable.
- Take your breaks! Other people's urgency is real, but it cannot come at the expense of your health.
- 4. Take extra handwashing breaks. Hand sanitizer is helpful, but it is not a substitute for handwashing, especially if hands are dirty. Keep in mind that everything you scan at the cash

- register was handled by multiple people including customer; and that you handle money, coupons, and credit cards or store cards.
- 5. Secure your hair, to avoid having to touch your face to adjust stray hairs.
- 6. If you use a cellphone, remember that you touch it with your hands and hold it against your face. Use a disinfecting wipe on it regularly and before you take it home where family members might use it.

Duct Tape Spacing

 Some stores are making use of simple duct tape to indicate areas where there should be a limited number of people within to meet social distancing protocols



Till Sneeze Guard

STM Display has come up with an inexpensive option that hangs

• 44"H, 52"W, for up to 10' High Ceiling or 28"H, 40"W, for up to 10' High Ceiling



• With limited employees STM Display has asked that customers order directly online at www.stmdisplays.com and enter "sneeze" in the search bar

or you can email info@stmdisplays.com.

ACRYLIC SHIELDS & FLOOR DECALS

KEEPING YOUR STAFF AND CUSTOMERS SAFE

COUNTER

FRONT





COUNTER TOP


1/4" thick acrylic framed on sides with 3/8" channel powder coated to match your brand colour, metal base with two-way tape on underside to secure to counter.

Overall Dimensions: 1'-11-5/8" W x 36"H x 6-1/4"D

\$ 122.50 ea.

\$ 135.25 ea.

CHECKOUT - SMALI



PERSPECTIVE

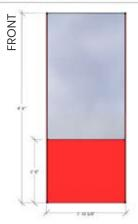


CHECKOUT SMALL

1/4" thick acrylic framed on sides with 3/8" channel powder coated o match your brand colour, secured to checkout with two-way tape on bracket and bottom of panel. Coloured vinyl applied to conceal two-way tape.

Overall Dimensions: 1'-10-5/8" W x 43"H x 1/2"D

GHEGKOUT - LARG



PERSPECTIVE



CHECKOUT LARGE

1/4" thick acrylic framed on sides with 3/8" channel powder coated to match your brand colour, secured to checkout with two-way tape on bracket and bottom of panel. Coloured vinyl applied to conceal two-way tape.

Overall Dimensions: 1'-10-5/8" W x 52"H x 1/2"D

FREESTANDING



PERSPECTIVE

FREESTANDING

3/8" thick acrylic framed on sides with 3/8" channel powder coated to match your brand colour on metal base.

Overall Dimensions: 1'-11-5/8" W x 72"H x 18-3/8"D

\$ 435.77 ea.

\$ 135.25 ea.



ACRYLIC SHIELDS & FLOOR DECALS

KEEPING YOUR STAFF AND CUSTOMERS SAFE



FLOOR DECAL - [INSERT PRODUCT NO.]

\$ 55.35 ea.

Vinyl printed decal directing customers to maintain 2m seperation. Background colour can be changed to match your brand colour.

Overall Dimensions: 36" W x 72"L

sales@canadasbeststorefixtures.com


LET US GET YOUR ORDER READY AND LET US INSTALL IT FOR YOU

ORDER SHEET

PRODUCT NAME	DESCRIPTION	UNIT PRICE	QUANTITY
COUNTER TOP	ACRYLIC SHIELD 1'-11-5/8"W x 36"H x 6-1/4"D	\$ 122.50 ea.	
CHECKOUT SMALL	ACRYLIC SHIELD 1'-10-5/8"W x 43"H x 1/2"D	\$ 135.35 ea.	
CHECKOUT LARGE	ACRYLIC SHIELD 1'-10-5/8" W x 52"H x 1/2"D	\$ 135.25 ea.	
FREESTANDING	ACRYLIC SHIELD 1'-11-5/8"W x 72"H x 18-3/8"D	\$ 435.77 ea.	
FLOOR DECAL	VINYL FLOOR DECAL 36"W X 72"L	\$ 55.35 ea.	
INSTALLATION	INSTALL PER STORE	contact us	

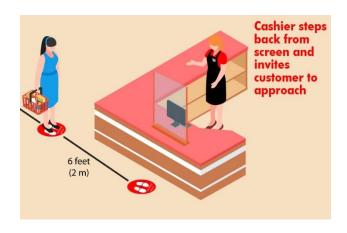
Plexiglass shield (we used Action Retail Outfitters -Counter top version- for the corporate stores but there may be other companies offering similar product)

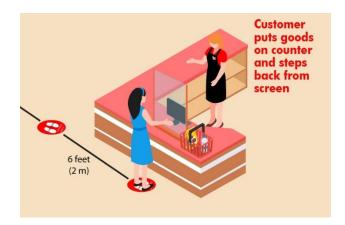
We measured 15" from front of counter (customer side) to middle of plexiglass for placement.



Working Steps (can be used with or without screen)

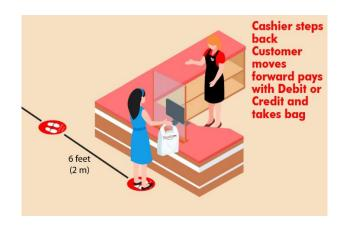
1 2



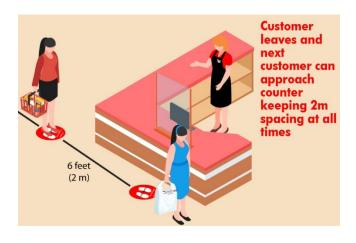


3





5

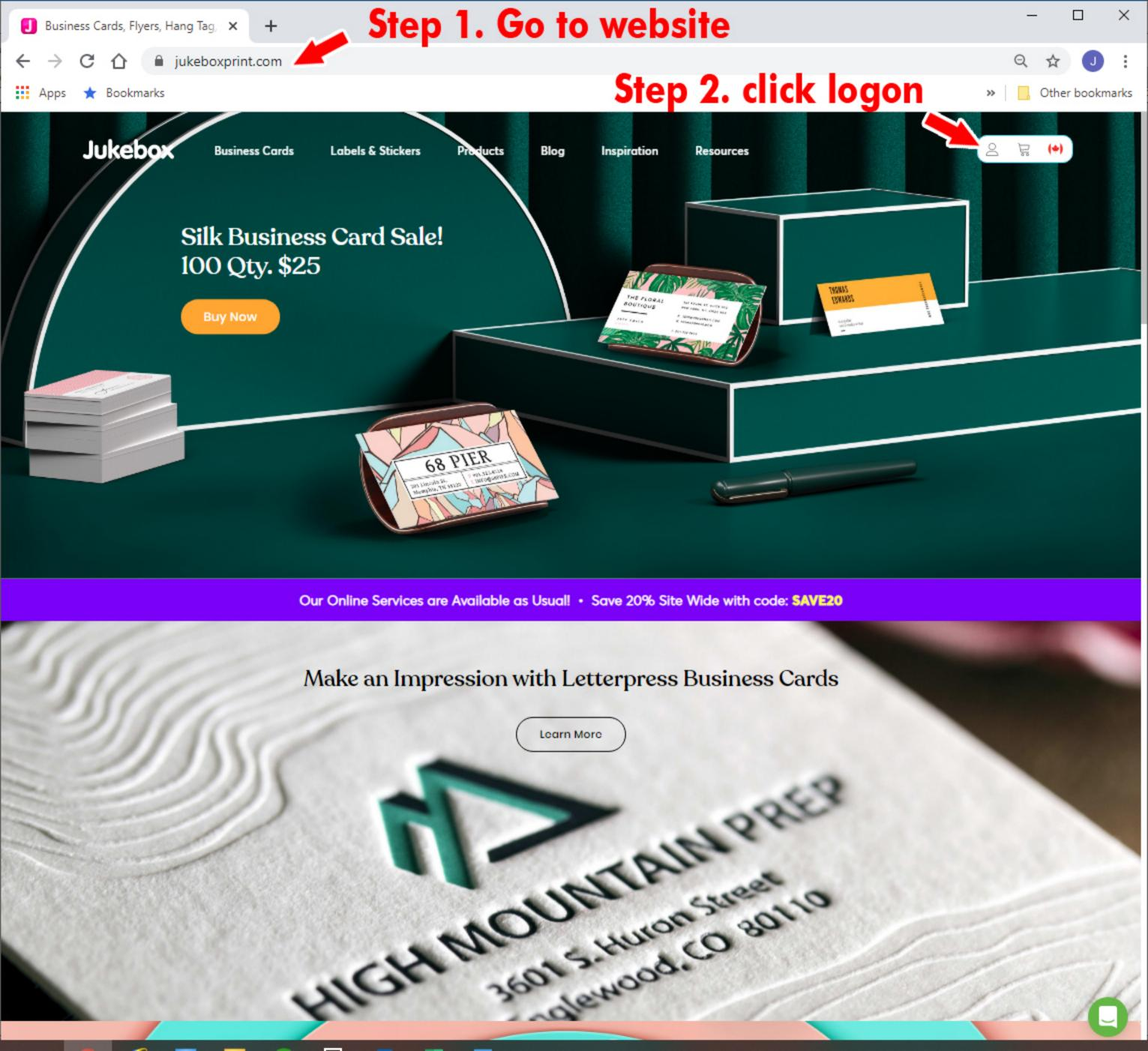


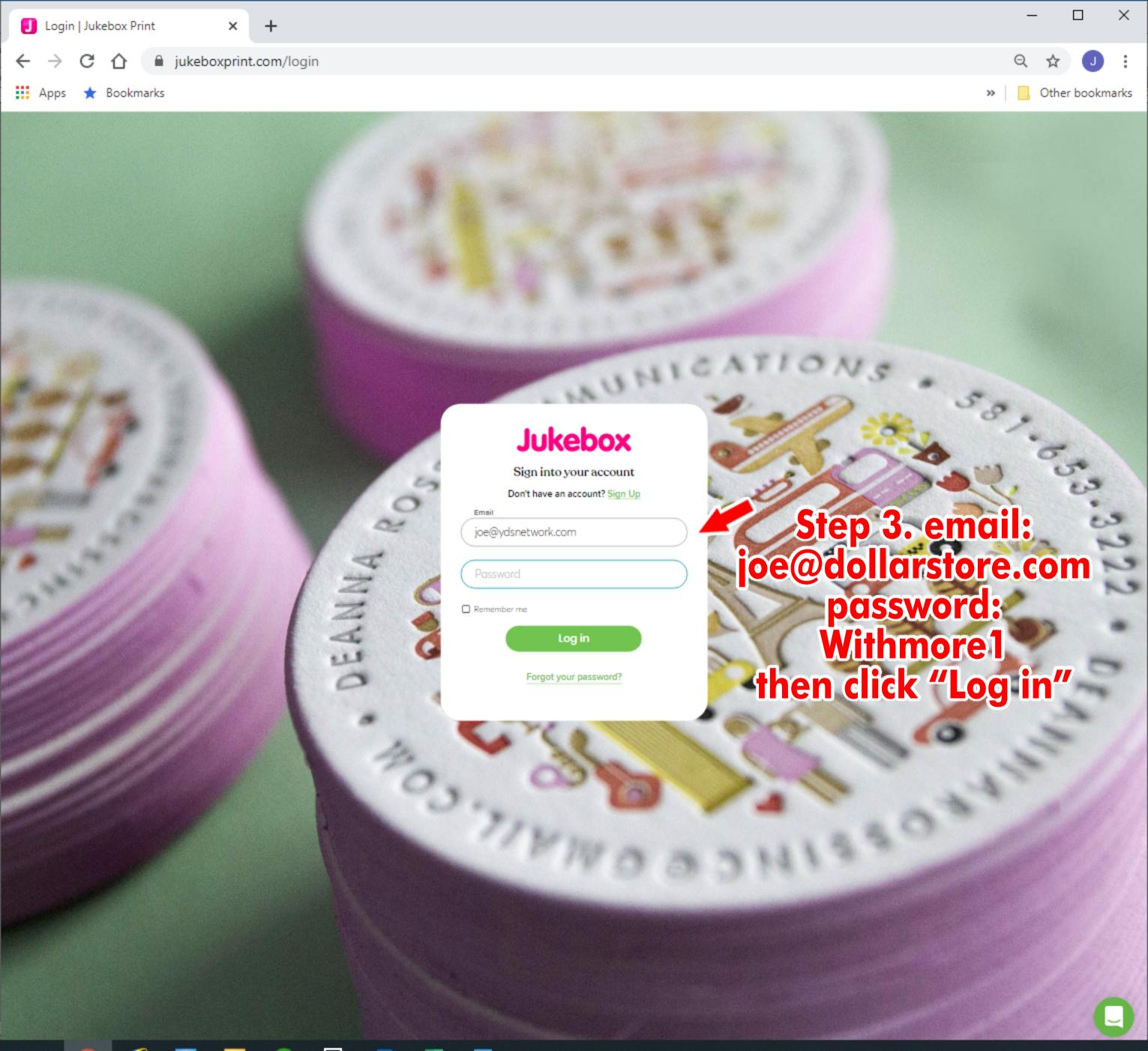
Sign Social Distancing Floor Sticker

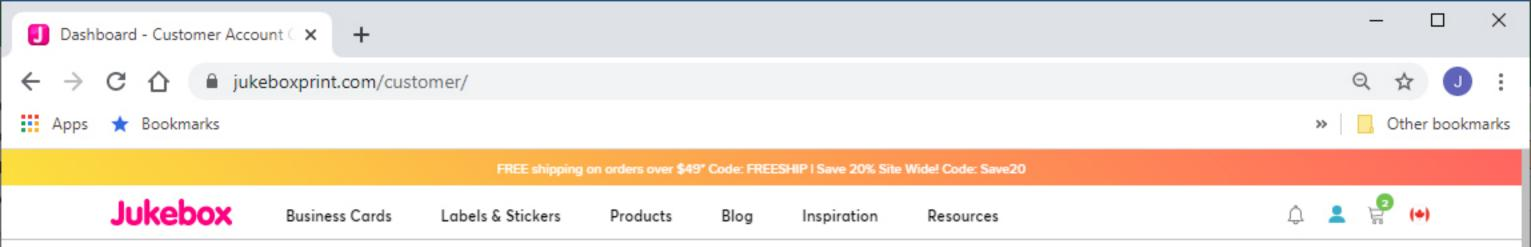
• These are some floor stickers we will be trying out in our corporate stores (10 inch diameter) Cost \$89 for 10, \$126 for 20, \$239 for 50 (JUKEBOXPRINT.COM ships next day)



If you are interested, see the "How To" order pages. I can also offer up any art files to have made locally if you wish just get in touch







Hello, Joe





Print Orders

Current Completed

My Shop

Quotes

Request New Quote Existing Quotes

Sample Packs

Account Settings

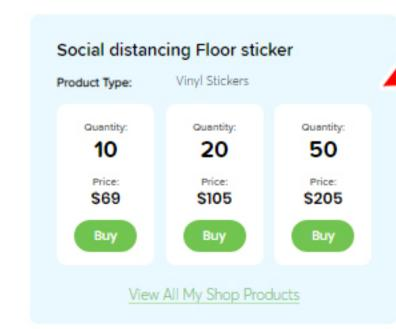


Welcome to your personal dashboard!

Manage everything from one place and get updates for your orders.

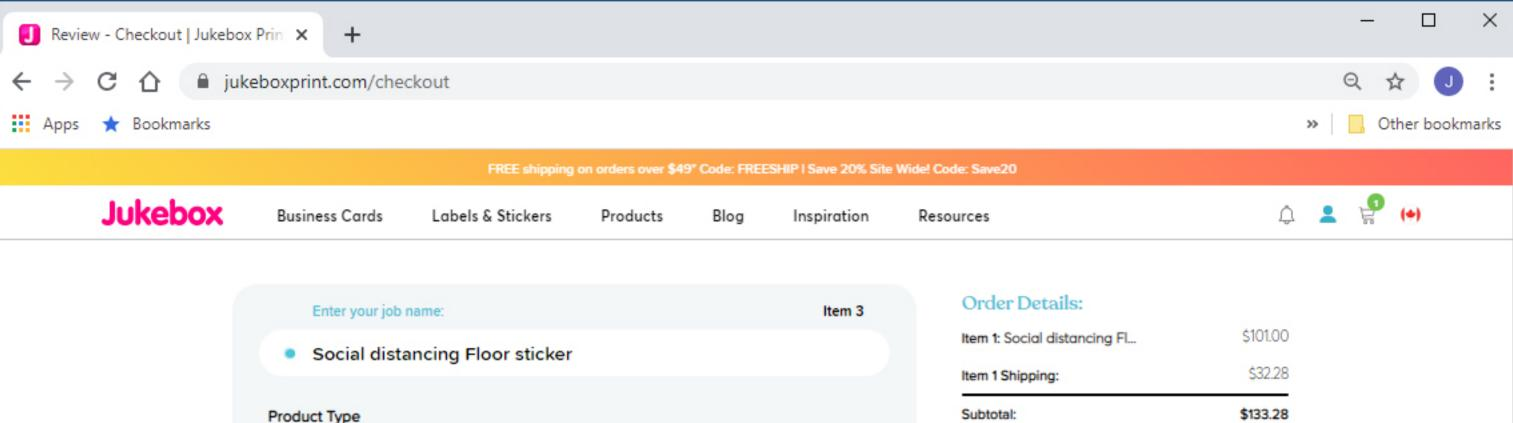
Notification Center

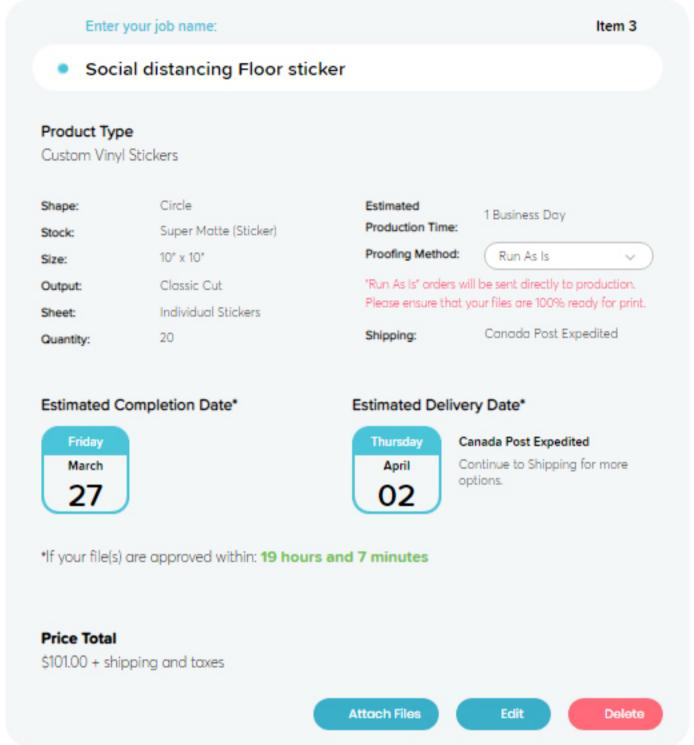
No New Notifications

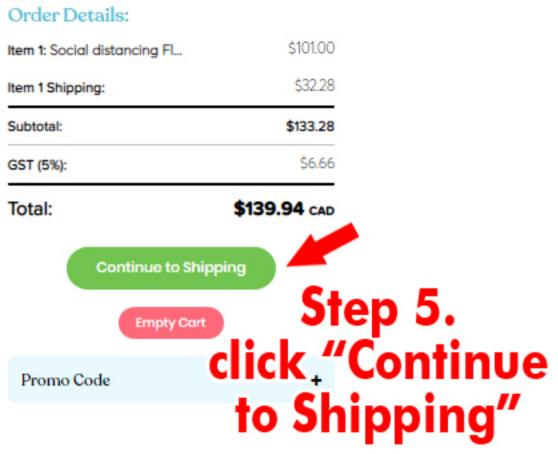


Step 4. choose quantity then click "Buy"

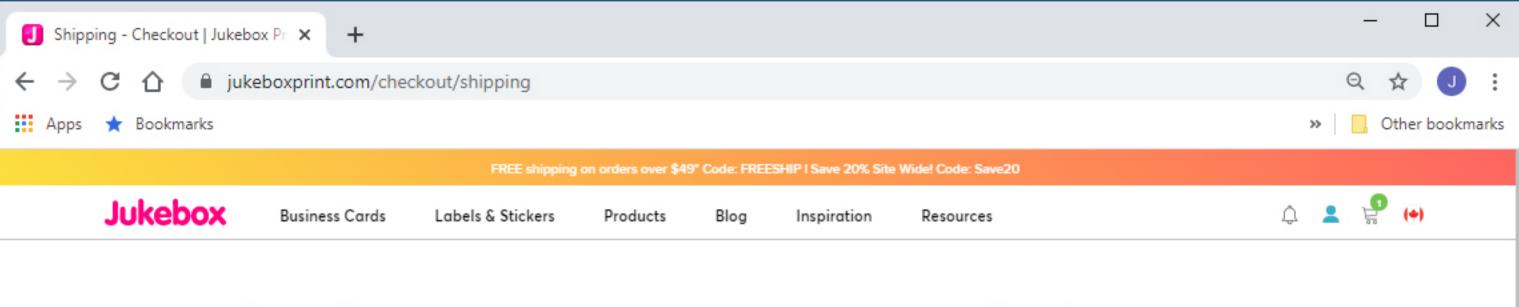




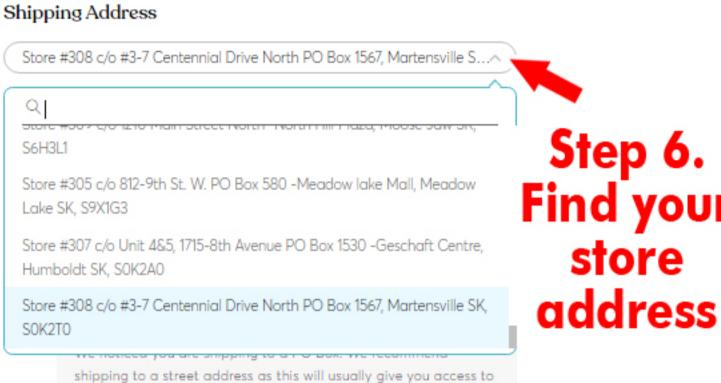








store



Or Pickup from one of our locations:

more cost effective options.

Due to COVID-19 we have decided to suspend all pick up services until further notice. Current orders in our system with a Pick Up Option will be eligible for free shipping to a local address.

Delivery Details:



Order Details:

Item 1: Social distancing Fl...

\$32.28 Item 1 Shipping: Subtotal: \$133.28 Step 6. \$6.66 Find your Total: \$139.94 CAD

\$101.00

View Delivery Details

Continue to Payment Promo Code

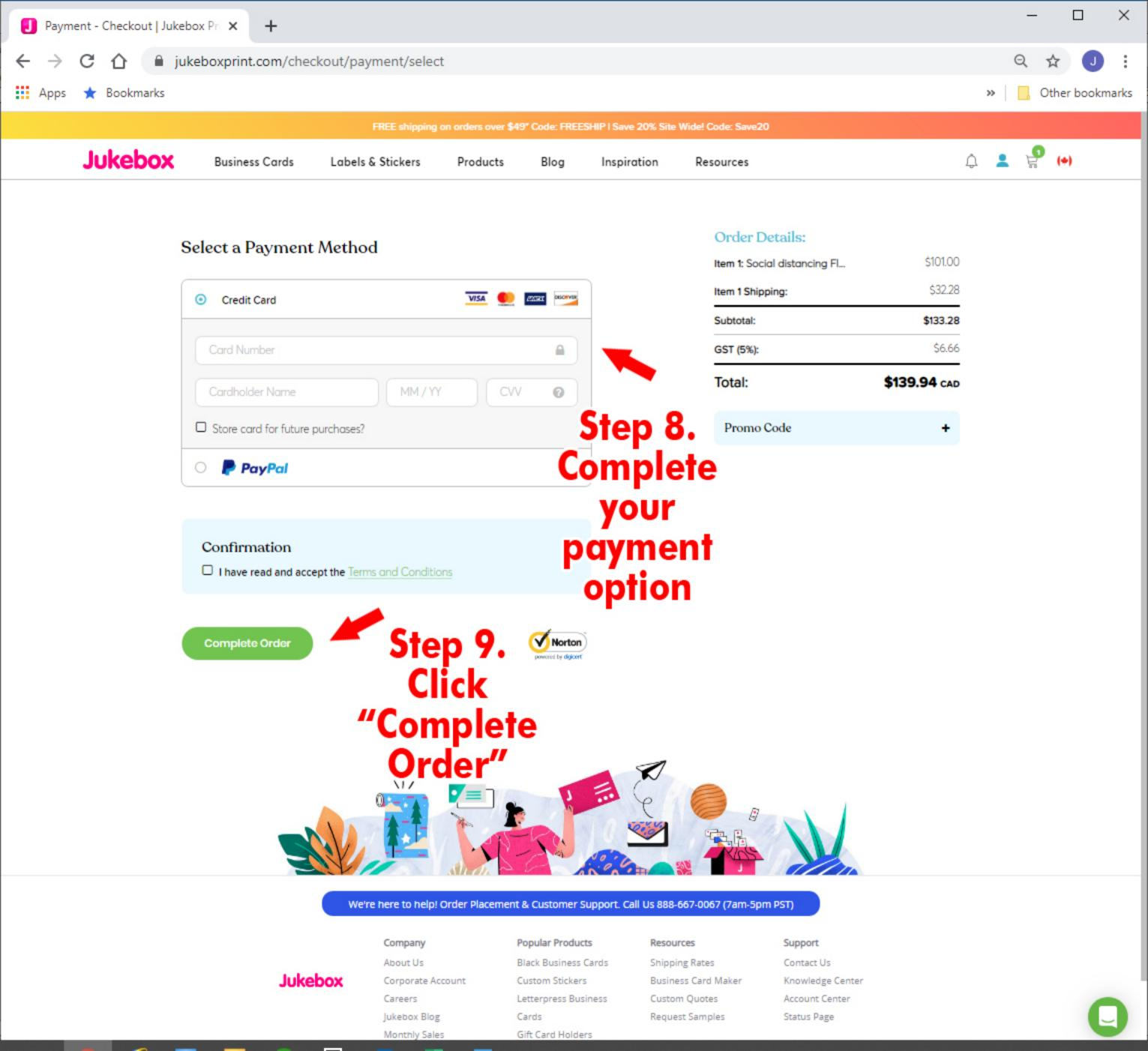
Step 7. click **-**"Continue

Payment"









Government support programs

Government support, programs and subsidies are being added and updated daily. We are doing our best to stay up-to-date with all the changes so we are prepared to help with your specific business needs.

Currently there are 3 main programs:

- For Employers
 - Canada Emergency Wage Subsidy 75% wage subsidy
 - Full description can be found here.
 - Temporary Wage Subsidy 10% plan
 - Full details can be found here.
- For Employees & Self Employed Individuals
 - Canada Emergency Response Benefit
 - Full details can be found here.

More programs have been <u>announced</u>, and details from the government will follow soon.

Our Recommendations:

- Signup for online access with CRA, for your business and personal accounts, as soon as possible. It appears that this is going to be the best way to apply for the subsidies.
- go to the websites included in this email for additional information
- Watch for future emails with more detailed updates.

Printable Posters

- Stop The Spread Of Germs
- Temporary store closure form

Thank you for your ongoing commitment, stay safe.



Date: Reason for Closing? Please Government legisla Lack of staff Low sales Additional comments		that apply Landlord mandate (closing mall) Safety of staff and customers	
Reason for Closing? Pleas Government legisla Lack of staff Low sales Additional comments	se Check boxes for those	Landlord mandate (closing mall)	
Reason for Closing? Please Government legisla Lack of staff Low sales Additional comments		Landlord mandate (closing mall)	
Government legisla Lack of staff Low sales Additional comments		Landlord mandate (closing mall)	
Lack of staff Low sales Additional comments	tion		
Low sales Additional comments		Safety of staff and customers	
·lease email the following			
lease email the following			
lease email the following			
Please email the following			
Please email the following			
Please email the following			
lease email the following			
lease email the following			
lease email the following			
'lease email the following	-to	at hand a Constant and also	(0
igned document can be s		e at nead office so we can track closul	res. (A scan or picture of tr
mail to:			
oe@dollarstore.ca			

STOP THE SPREAD OF GERMS

Help prevent the spread of respiratory diseases like COVID-19.



Cover your cough or sneeze with a tissue, then throw the tissue in the trash.



Clean and disinfect frequently touched objects and surfaces.



Wash your hands often with soap and water for at least 20 seconds.

cdc.gov/COVID19